

METROPOLE

Redefining Poles



The Finials

Metropole includes a refined collection of finials that work well in contemporary, traditional and blended settings.

This page: Finials in Ecru Right: 30mm Metropole in Antique Bronze with Spear finial and Colorama 2 fabric.

"It was important that the finial and the pole truly spoke to one another, with shapes that 'emerged' from the pole in a continuous form. The Taper finial was borne from this process - and then this language was applied across a collection which would include more traditionally popular shapes such as the classic ball and spear."

Nadine Hadden, Designer



Contemporary


The perfectly understated Taper and the striking Ellipse finials lend themselves to contemporary settings, with a fluted design that complements a range of architectural interiors. No longer a pastiche of the finial as a 'curtain-stopper', they offer an aesthetic fit for a 21st century home.





Traditional

Metropole offers a range of traditional finial designs, creating a natural union with period homes. Darker coloured poles suit bay windows, or choose a lighter shade for a more blended aesthetic.



Groove Cylinder in Ecru



Glass Ball in White








Endcaps

When a more pared-down look is preferred, endcaps are an alternative finish to finials. Flush and Stud endcaps are available across all shapes and sizes of pole. The Design endcap is available for round poles.



"Good Design Is Often Invisible" Dieter Rams

A ceiling mounted Metropole will fuse with the architecture of the room giving the curtains maximum impact.



Metropole 36mm 'flat' pole in Matt White with Flush endcaps and Someo fabric.

Colours

From striking metallics to muted and neutral shades, Metropole offers something to suit any colour scheme. Our popular 30mm pole comes in 15 different colours with finials and brackets to match.

> This page: Ellipse finials in Ecru, Taupe, Charcoal and Antique bronze. Right: Metropole 30mm in Ochre with Ellipse finial and Colorama 1 Multicolour fabric.



Curves

Every pole and curtain is made-to-measure; tailored to your exact specification. With the exception of electrically operated Metropole, all poles can be forward and reverse bent to fit perfectly to bay windows or other curved applications.






Metropole 30mm in Charcoal with Spear finials and Polyflax fabric.

Fitting

Choose from a wide range of fitting brackets, whether wall or ceiling fix, with or without finials, deep or shallow curtain headings. Subtle details such as colour-matched magnetic covers ensure discreet but secure fitting.

Metropole Selector

1. CHOOSE YOUR POLE SIZE AND COLOUR



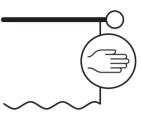
Pictured: Fillet Brackets with magnetic covers. Elegant, discreet and secure.

Black



2. CHOOSE YOUR OPERATION

Metropole can be hand, cord or electrically operated.



Hand All Metropole sizes are available hand operated.

Cord

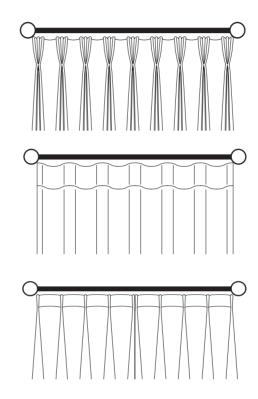
Metropole is available cord operated, (with a single cord) on 30mm and 50mm poles up to 6m long and 13kg in weight. An optional intermediate pulley is available to cord the pole at both ends for individual curtain operation, longer poles or heavier curtains.



50mm Metropole is available electrically operated combined with either the SG 5100 or SG 5600 electric curtain track systems offering a wide range of control methods including wall switch, remote control and home control systems.

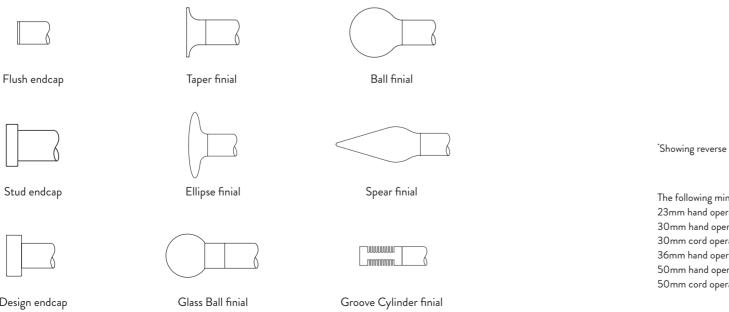
4. CHOOSE YOUR GLIDER

Metropole is suited to all curtain headings using curtain hooks including traditional pleats, Wave and the unique Swiss Pleat only from Silent Gliss. All Silent Gliss gliders are manufactured using 2 components - a soft component to reduce noise and a hard component for stability. It is important to establish the curtain heading at the point of ordering to ensure the correct glider is used.



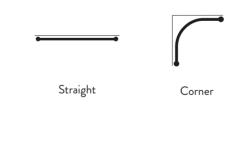
3. CHOOSE YOUR ENDCAP OR FINIAL

Colour matched endcaps are available on all shapes and sizes of pole. Metropole finials are available for all round poles excluding Silver Anodised and Chrome colours (these are offered with Flush and Stud endcaps only). Metropole 36mm rectangular pole is offered with Flush or Stud endcaps only.



5. CHOOSE YOUR POLE SHAPE

With the exception of electrically operated, Metropole can be forward and reverse bent to accommodate bay windows and curved installations.



*Showing reverse bend

The following minimum bending radii apply: 23mm hand operated system - 15cm 30mm hand operated system - 25cm 30mm cord operated system - 30cm 36mm hand operated system - 20cm 50mm hand operated system - 50cm 50mm cord operated system - 68cm

Design endcap

2C Glider

For traditional pleated or goblet headings the Silent Gliss two-component glider provides optimum gliding properties.

Wave 2C Glider or Roller Glider Cord

Wave offers a more contemporary look throughout the curtain drop: when opened, the curtains stack back neatly, and when closed the fabric hangs in a smooth, continuous wave.

Swiss Pleat 2C Glider

The Swiss Pleat is a unique curtain heading only available from Silent Gliss using fabrics from The Collection. Using bespoke high-performance gliders sewn into the curtain, it is an understated alternative to traditional curtain headings.



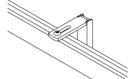


Gradual Curve

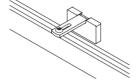
Angled Bay

6. CHOOSE YOUR BRACKET

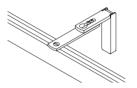
Metropole offers a range of brackets, colour matched to the pole for wall or ceiling fitting.



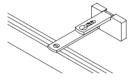
Smart Fix Brackets offer the ultimate flexibility and ease of installation. Modern and versatile with a magnetic cover, they are offered as standard on all straight Metropoles unless otherwise specified.



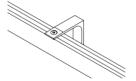
Square Smart Fix Brackets have the added advantage of a smaller down-stand which makes them ideal when fitting space is limited or for minimal visibility of the bracket.



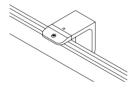
Adjustable Smart Fix Brackets accommodate challenging fitting situations. They are supplied as standard with all 23mm, 30mm and 36mm bent poles.



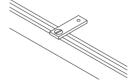
Adjustable Square Smart Fix Brackets are an alternative adjustable bracket with a smaller down-stand for restricted fitting spaces or minimal bracket visibility.



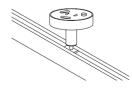
Fillet Brackets offer a contemporary alternative wall fitting solution. Sleek lines flow into a tapered finish, completed with a magnetic screw cover. Recommended for straight poles only.



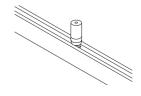
Maxi Brackets are an adjustable, wider bracket supplied as standard with all 50mm poles. Also suitable for 30mm and 36mm poles.



Ceiling Supports are suitable for fixing flush to a ceiling or window reveal. Offered in 2 sizes - 3mm and 9mm to accommodate flush and stud endcaps for all poles sizes.



Top Fix Brackets allow finials to be specified on ceiling fitted poles.



Ceiling Hangers are an alternative bracket for ceiling fitted poles.

The Architects of Silence

Silent Gliss is the leading global supplier of premium interior window treatments. Since 1952 we have been tirelessly committed to the development of the worlds` smoothest, quietest systems using state of the art technology.

Driven by customer needs, Silent Gliss offers functional and durable products. Expert technical advice coupled with installation and support convices complete the offer

Silent Gliss stands for innovative, sustainable, tailor made solutions, exceptional design and first-class quality.



Silent Gliss Ltd.

Pyramid Business Pa Poorhole Lane Broadstairs Kent CT10 2PT United Kingdom T +44 1843 863571 info@silentgliss.co.u

silentgliss.co.uk

Silent Gliss Global Ltd.

Pyramid Business Park Poorhole Lane Broadstairs Kent CT10 2PT United Kingdom T +44 1843 874250 info@silentglissglobal.com

silentglissglobal.com

Silent Gliss Canada

110 Cumberland Stree Suite 506 Toronto Ontario, M5R 3V5 Canada T +1 647 884 5874 info@silentgliss.ca

silentgliss.ca

Silent Gliss Blinds Trading LLC

Office 1900 The H Hotel Complex Trade Center First Dubai United Arab Emirates T +971 4 7050318 info@silentgliss.ae

silentgliss.ae

